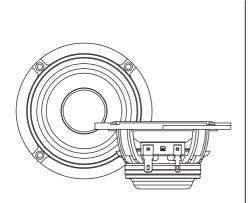


### 3" Midrange Component User manual

REFERENCE





#### Welcome to DLS!

Thank you for buying a DLS Reference RC3C. For us, it's all about the sound experience. We care deeply about sound and construction quality. In order for your experience to be as optimal as possible, it is important that you read this manual, preferably before you start your installation. Keep the manual in a safe and accessible place for future reference.

Your speakers must be installed correctly in order to work as intended. Make sure you have all necessary tools nearby before starting and that you are completely confident in how to proceed. If you feel the slightest uncertainty; feel free to take the help of an experienced installer or a car audio dealer.

#### Warranty

This midrange speaker is covered by warranty, depending on the conditions in the country where it is sold. If the speaker is returned for service, please include the original dated receipt with the product.

#### General

Some sound systems may vary in size and location of the speaker placements. Make sure that your vehicle has the same size as this speaker, before you start the assembly.

#### **DECLARATION OF CONFORMITY**

DLS Performance speakers for vehicles are manufactured in accordance with the EU directive EEC 95/54 (72/245/ EEC) and are marked with the approval number. They are also marked in accordance with the WEEE-directive 2012/19/EC. The products are also produced in accordance with the EU RoHS directive 2015/863/EU.

### DLS REFERENCE RC3C

### Content

Welcome Warranty General Declaration of conformity	1 1 1
Included parts Pre installation Installation Running-in time DLS support	2 2 2 2 2 2
Wiring diagram	3
Specifications Dimensions	4 5
Product markings	6

DLS speakers are engineered by DLS Sweden, a part of:

Winn Scandinavia AB Elementvägen 15 - SE-702 27 Örebro - Sweden

Tel: +46 19 20 67 65 - E-mail: info@dls.se www.dls.se

Designed & Sound tuned in Sweden.



# **Included parts**

Included products: 2pcs Midrange components

#### Included in box: 8pcs V-type clips 8pcs Screws 2pcs Grills 1pcs Manual

### **Pre installation**

#### **Disconnect Battery**

Before you start the process of replacing speakers, disconnect and secure the negative terminal from your battery/power source. This will prevent the risk of damaging yourself or the products.



Place the disconnected terminal in a secure and isolated location away from any possible connection belonging to the battery/power source system.

## Installation

### **General installation**

Mount the speakers in the A-pillar, dashboard or high up in the car door. They may fit in the factory pre-made mounting holes and OEM placements, if not you might have to modify the fitting. If you want to improve the sound and reinforcement you can use a rigid baffle of MDF-board or similar. You can also direct the speaker more on-axis towards the listener for more high frequency response if needed. The RC3C speaker can be used with and without a cup/chamber (Not included).

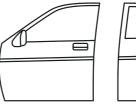
Recommended crossover settings: HPF 12dB / 180Hz – 500Hz LPF 12dB / 3500Hz – 10000Hz

**NOTE!** It is important to fasten the speakers properly in order to avoid bad sound or rattling.

### Door insulation

DLS recommends using insulation and/or sound deadening in the car doors. It lowers the noise from the road/tires and prevent rattles and other noises from plastic details in the doors.

If you need help deciding what type of door insulation you should use, ask your DLS distributor for info and guidance.





# **Running-in time**

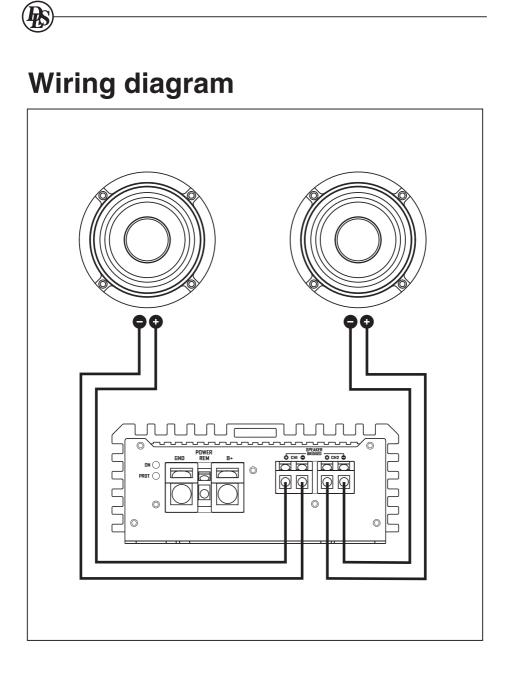
Allow the speakers to play for at least 15-20 hours in order to perform at its possibly best. This run-in can be made with tone sweep or with just music.

Start at a moderate volume and increase the volume step by step during the running in period. After the 15-20 hour run in session the performance and characteristics will be in the correct condition.



# **DLS** support

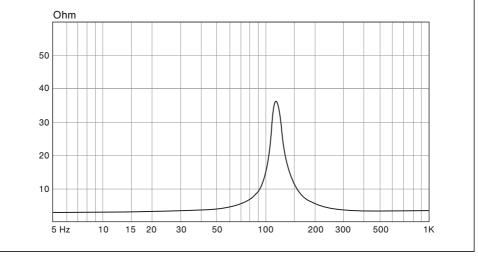
For technical assistance, ask your car audio dealer where the product was sold or the distributor in your country. You can always contact DLS Helpdesk in Sweden at e-mail: info@dls.se. Information can also be found on our WEB-site www.dls.se. We follow a policy of continuous advancement in development. For this reason, all or part of specifications and designs may be changed without prior notice.

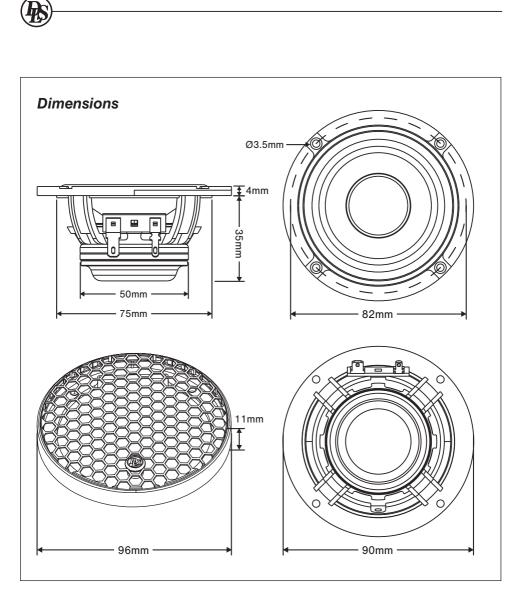


# Specifications

Art. no	CD-RC3C	Electro-Acoustic Parameters	
Woofer	3" / 70mm		
RMS Power	50W	Re	3.0 Ohm
MAX Power	100W	Fs	115Hz
Impedance	4 Ohm	Mms	3.1gr
Sensitivity	85.4dB 1W/1M	Cms	0.62
Freq. range	100-12000Hz	Vas	0.8L
		Qts	0.52
Technical specificatio	ns	Qes	0.57
Voice coil size	1" / 25mm	Qms	6.31
Voice coil material	Copper voice coil / Kapton® former	BI	3.4T.m
Basket	Anti-resonance, aluminum basket	SPL	85.4dB 1W/1M
Magnet	High grade neodymium magnet	Sd	31cm <sup>2</sup>
Cone	Coated wood fibre cone		
Dust cap	Rubber dust cap		
Spider	Nomex® spider		
Copper shorting ring	Yes		

### Impedance VS Frequency







## **Product markings**



The crossed-out wheelie bin symbol means that the product, literature and packaging included must be taken to separate collection at the end of their working life. Do not dispose of these products as unsorted municipal waste: take them for recycling. For info on your nearest recycling point, check with your local waste authority.



This product has been granted with the CE certification mark to show that the product follows the health, safety, and environmental protection standards for products sold within the European Economic Area (EEA).



DLS products complies with the relevant provisions of the RoHS Directive for the European Union. In common with all Electrical and Electronic Equipment (EEE) the product should not be disposed of as household waste. Alternative arrangements may apply in other jurisdictions.



DLS is a global partner of the European Mobile Media Association, an organisation that focus on promoting the custom made mobile media installations to consumers.

We follow a policy of continuous advancement in development. For this reason all or part of specifications & designs may be changed without prior notice. We reserve for possible typos, factual or numeric errors that may have been printed on any products, package designs, user manuals and/or other included accessories.





