





**OPTISOUND S E R I E S** Component Speakers

# **Owners Manual**

Congratulations on purchasing your VIBE speakers. Please read this manual in order to fully understand how to get the best results from this product and ensure that all advice on how to look after the product is followed.

Thank you for buying VIBE, we hope you enjoy listening to your product as much as we enjoyed creating it.

WARNING

DO NOT EXPOSE THIS PRODUCT TO DAMP OR MOISTURE - doing so may result in fire, shock or damage to the product.

BEFORE WIRING DISCONNECT THE CABLE FROM THE POSITIVE BATTERY TERMINAL - failure to do so may result in electric shock or injury.

ENSURE GOOD AND CORRECT CONNECTIONS - failure to make the correct connections may result in fire or damage to the product.

DO NOT USE ANY FUNCTIONS OF THIS EQUIPMENT THAT MAY TAKE YOUR CONCENTRATION AWAY FROM DRIVING YOUR VEHICLE - do not set up your amplifier whilst driving, doing so may result in an accident. For prolonged setting up, make sure that your vehicle is stationary and in a safe location.

KEEP THE VOLUME AT A LEVEL SO YOU CAN STILL HEAR OUTSIDE NOISE - failure to do this may result in an accident. VIBE equipment is capable of producing sound levels that can permanently damage your hearing. VIBE recommends caution when listening at high volume. For safe and enjoyable listening the sound should be comfortable and clear without distortion.

### CAUTION

Never connect any speaker lead to the car chassis. This can cause severe damage to your speaker /car radio /amplifier.

Before drilling or cutting any holes, investigate the layout of your vehicle thoroughly. Use caution when working near the fuel / hydraulic lines and electrical wiring.

Observe the correct polarity when wiring, improper phasing may cause a loss of bass response.

Ensure that no moving parts catch on the speaker or grill (e.g. window or door handles, or window glass inside the door)

# Limited Warranty

All VIBE products carry a full 12 month warranty, valid from the date of the original receipt and proof of purchase (UK only). The online warranty card should be completed within seven days of the original purchase date. The original receipt and packaging should be retained for this twelve month period. If the product develops a problem any stage during the warranty period, it should be returned to the point of purchase in it's original packaging, and complete with no items missing.

A full description of VIBE's warranty information can be found on our website: www.vibeaudio.co.uk

## What Is Not Covered

- Damage to product due to improper installation.
- Subsequent damage to other components.
- Damage caused by exposure to moisture, excessive heat, chemical cleaners and / or UV radiation.
- Damage through negligence, misuse, accident or abuse. Repeated returns for the same fault may be considered abuse.
- Any cost or expense related to the removal and / or re-installation of the product.
- Damage caused by amplifier clipping or distortion.
- Items repaired or modified by any unauthorised repair facility.
- Return shipping on non defective items.
- Products returned without a returns authorisation number.
- Damage to product due to use of sealant.

### International Warranty

Contact your international VIBÉ dealer or distributor concerning specific procedure for your country's warranty policies. www.vibeaudio.co.uk

### Warning

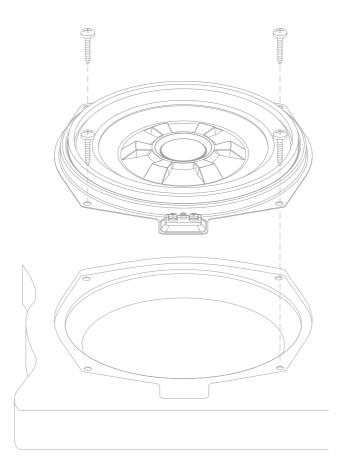
VIBE equipment is capable of sound pressure levels that can cause permanent damage to your hearing and those around you. Please use common sense when listening to your audio system and practice safe sound.

#### Copyright

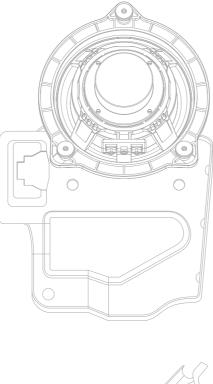
All content included in this manual such as text, graphics, logos, icons, images and data, are the property of Midbass Distribution Limited that VIBE Technologies Limited therein referred to as "UBE", 'uso" or 'we') and its diffuite or their content and technology providers, and are protected by Uhited Kingdom and International copyright laws. All rights reserved. VIBE TV, VIBE Arcade, Bass Box, Optisound, Cinesound, BlackAir, BlackBox, Space, LiteAir, SLICK, BlackDeath, Bubonic, Reaper, Anti-VIBE, FastRiug, BlackHole, QB69, VIBE Turbo Port, VBE Turbov, Pressure Board, Super Driver, UBE Puise, VIBE Power, VIBE Power, VIBE Power, VIBE Arcade, Bass Box, Optisound, Cinesound, BlackAir, BlackBox, Space, LiteAir, SLICK, BlackDeath, Bubonic, Reaper, Anti-VIBE, FastRiug, BlackHole, QB69, VIBE Turbo Port, VIBE Turbov, Cost, Super Driver, UBE Puise, VIBE Power, VIBE Power, VIBE Organ, VIBE Mad Plugs, Ferrite Loaded, VIBE Solid Core, VIBE FUX-1, ICC, Bass Enhance+, QBass, SpeedBass, PowerBass, N-Wedge, Box Grip, AHSSS, Supercionar Series and all stylised representations of product names, or the abbreviations of product names, as logos are all trademarks of VIBE. Graphics and logos are trademarks or trade dress of VIBE Technologies LID or its subsidiaries. VIBE's trademarks and trade dress may not be used in connection with any product or service that is not WIBE's, in any manner that is likely to cause confusion among customers or in any manner that disparages or discredits WIBE. All other trademarks not owned by VIBE or its subsidiaries.

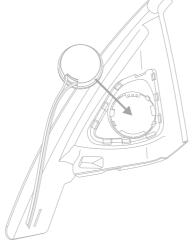
TO THE FULLEST EXTENT PERMITTED AT LAW, VIBE IS PROVIDING THIS MANUAL AND ITS CONTENT ON AN 'AS IS' BASIS AND MAKES NO (AND EXPRESSLY DISCLIMS ALL) REPRESENTATIONS OR WARRANTIES OF ANY KIND, EXPRESS OR IMPLIED, WITH RESPECT TO THIS MANUAL OR THE INFORMATION, CONTENT, MATERIALS OR PRODUCTS INCLUDED IN THIS MANUAL INCLUDING, WITHOUT LIMITATION, WARRANTES OF MERCHANTABILITY AND FITNESS FOR A PARTICULAR PURPOSE. IN ADDITION, VIBE DOES NOT REPRESSENT OR WARRANT THAT THE INFORMATION CONTAINED IN THIS MANUAL IS COMPLETE OR CURRENT, AND THAT ALL SPECIFICATIONS AND INFORMATION CONTAINED WITHIN THIS MANUAL ARE SUBJECT TO CHANGE WITHOUT NOTICE. VIBE RECOMMEND CAUTION WHEN LISTENING TO MUSIC REPRODUCED THROUGH VIBE COULPMENT. VIBE FOULPMENT IS CAPABLE OF PRODUCING SOUND ANDS SOUND PRESSURE LEVELS THAT CAN PERMANENTLY DAMAGE HEARING OF YOU AND THAT OF OTHERS. FOR SAFE AND ENJOYABLE LISTENING, THE SOUNDS AND INFORMATION CONTAINED WITHIN THIS MANUAL INSECULIES UNDER THE STARD AND YIELD COULDING SOUND AND ENSURE LEVELS THAT CAN PERMANENTLY DAMAGE HEARING OF YOU AND THAT OF OTHERS. FOR SAFE AND ENJOYABLE LISTENING, THE SOUND SHOLD BE CLEAR WITHOUT DISTORTION AT A COMPORTABLE YOULME. BY USING ANY VIBE COULPMENT YOU AND THE SOUND SHOULD BE URLER WITHOUT DISTORTION AT A COMPORTABLE VOLUME. BY USING ANY VIBE COULPMENT YOU HAVE PURCHASED. USE OF ANY VIBE EOUIPMENT CONSTITUTES AGREEMENT TO THIS DISCLAIMER. Except as specifically atseld in this manual, to the fullest extent permitted at law, neither VIBE FOOI TAKE FIRS AGREEMENT TO THIS DISCLAIMER. Swedied THASE and in this manual, to the fullest extent permitted at law, neither VIBE FOOI and of in information, content, materials or products included. This is a comprehensive limitation of liability for a original damages of any kind, including (without limitation) comparatory, direct or consequative and liability for dealh or personal injury to the extent only that it arises as result of negligence of VIBE, is affiliates. Frierchs, employees or other representalive.

## Woofer Installation



Midrange / Tweeter Installation





# Specification

Model	OPTISOUNDBMWF4-V4
Туре	Car Specific Component
Configuration	3-way
Speaker Size	8″ (200mm)
RMS Power	115 watts
Peak Power	345 watts
Minimum Input (RMS)	55 watts
Sensitivity	90dB
Frequency Response	55Hz - 25kHz
Impedance	4Ω
Vehicle Manufacturer	BMW
Fitment	E 82/87/88/90/91/92/93
Recommended Amp	Slick S4

## **UK Technical Enquiries**

## Call 09067031420

Calls cost 50p per minute. Call costs correct at date of publication (01/02/12) Hours of business 9.00am - 5.30pm GMT Monday - Friday. All calls are recorded for training purposes. MIDBASS Distribution PO Box 11000 B75 7WG



## International Technical Enquiries

For international technical support please contact the distribution agent for your country. Please visit **WWW.vibeaudio.co.uk** for more details.







Designed and engineered in England



www.vibeaudio.co.uk



www.youtube.com/vibeaudio



www.facebook.com/vibeaudio



www.twitter.com/vibecaraudio

